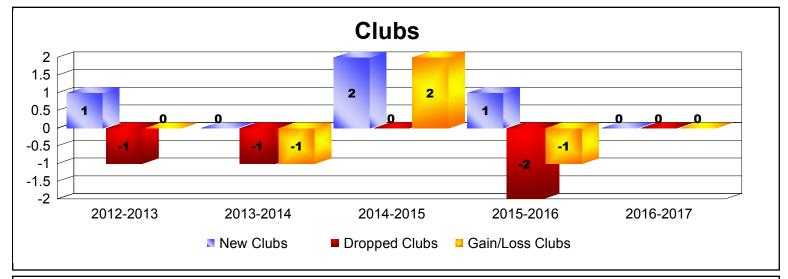
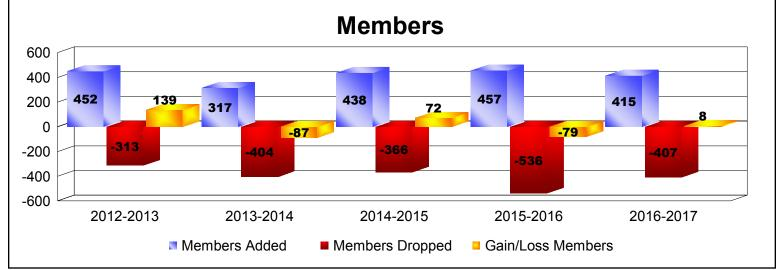
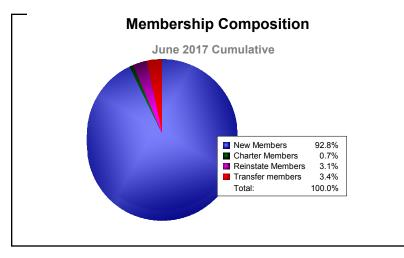
District 2 S3

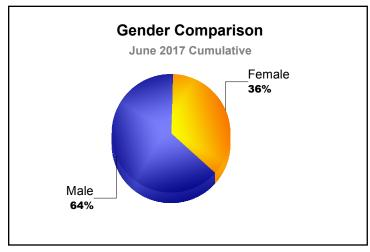
As of June 2017 Cumulative

Year	New Clubs	Dropped Clubs	Gain/ Loss Clubs	New Members	Charter Members	Reinstate Members	Transfer Members	Total Member Added	Total Members Dropped	Gain/ Loss Members
2012-2013	1	-1	0	316	94	25	17	452	-313	139
2013-2014	0	-1	-1	277	4	20	16	317	-404	-87
2014-2015	2	0	2	332	57	33	16	438	-366	72
2015-2016	1	-2	-1	386	27	16	28	457	-536	-79
2016-2017	0	0	0	385	3	13	14	415	-407	8
Average	1	-1	0	339	37	21	18	416	-405	11









MBR0065 Page 1 of 1 7/21/2017 12:48:05PM